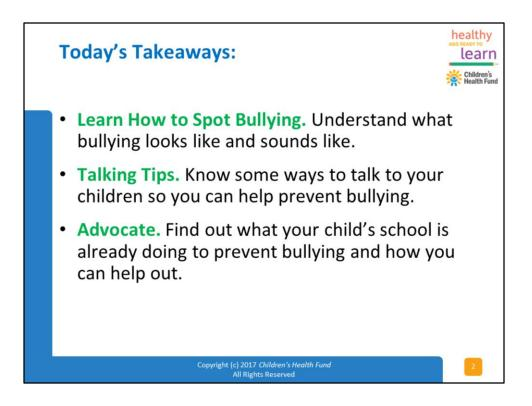
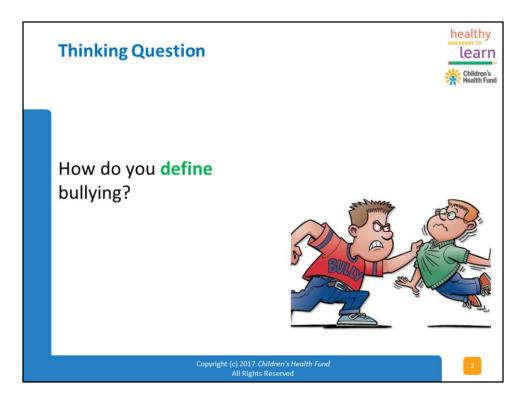


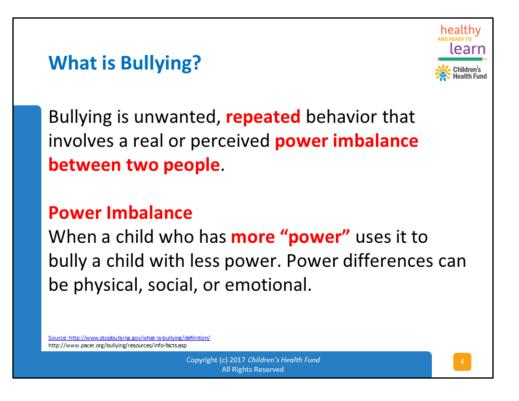
Facilitator Notes: Intro the topic. "Today we will be discussing Bullying."

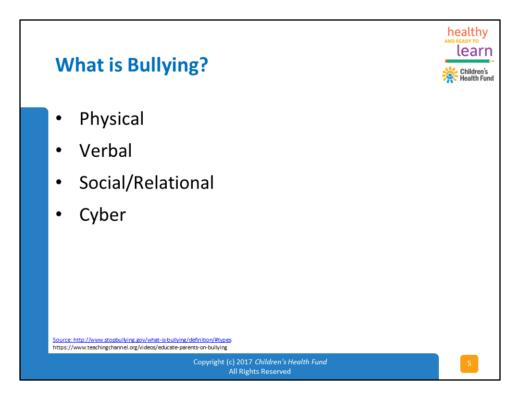


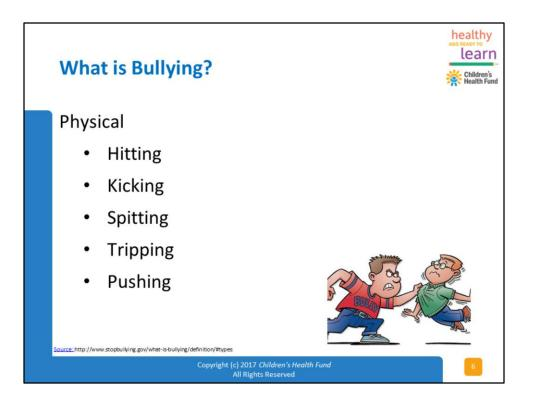
Facilitator Notes: In this session we will... (read through the takeaways) click for bullets



Facilitator Notes: Ask the audience this question. Then click for second questions. Allow participants 1 min to give answers to the question. Feel free to let the participants shout out their answers or if this is a quiet group call on 1-3 parents to share their ideas.



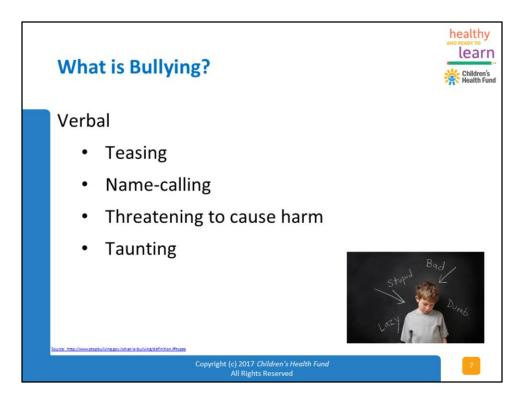




Facilitator Notes: Click for bullets. For the next four slides feel free to ask the audience if they have any more examples.

```
Image Source:
```

```
https://www.google.com/search?q=bullying&espv=2&biw=1106&bih=1066&source=l
nms&tbm=isch&sa=X&ved=0CAYQ_AUoAWoVChMIgZ6KkNGLyQIVAXQ-
Ch0kVwTB#imgrc=q7BY8VcYvhQbTM%3A
```



Facilitator Notes: Click for bullets. For the next four slides feel free to ask the audience if they have any more examples.

#### Image Source:

https://www.google.com/search?q=verbal+bullying&espv=2&biw=1021&bih=1066&tbm=isch&imgil=WUEZRuEhxSRIAM%253A %253BPP4yBhRkg66YHM%253Bhttps%25253A%25252F%25252Fwww.emaze.com%25252F%252540ALLWWZLF%25252FVerbal-Bullying&source=iu&pf=m&fir=WUEZRuEhxSRIAM%253A%252CPP4yBhRKg66YHM%252C\_&usg=\_\_5FnmRHSKQbOS7cy021qp36 YGefk%3D&ved=0CEoQyjdqFQoTCK-Pva\_djckCFYlvPgodgXkCJg&ei=sgNGVq\_uMYnf-

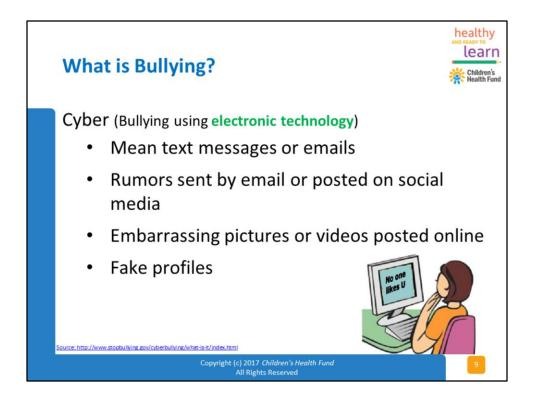
QGB84mwAg#imgrc=WUEZRuEhxSRIAM%3A&usg=\_\_5FnmRHSKQbOS7cy021qp36YGefk%3D



Facilitator Notes: Click for bullets. For the next four slides feel free to ask the audience if they have any more examples.

Image Source:

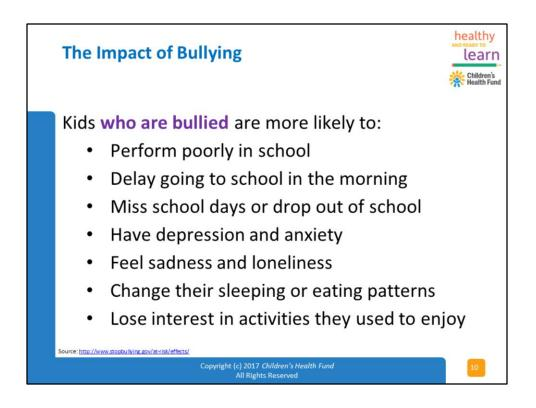
https://www.google.com/search?q=physical+bullying&espv=2&biw=875&bih=1066& source=lnms&tbm=isch&sa=X&ved=0CAYQ\_AUoAWoVChMIzdjS2tWLyQIVih0-Ch3g9A03#tbm=isch&q=relational+bullying&imgrc=P77cqHSWRnPQ8M%3A

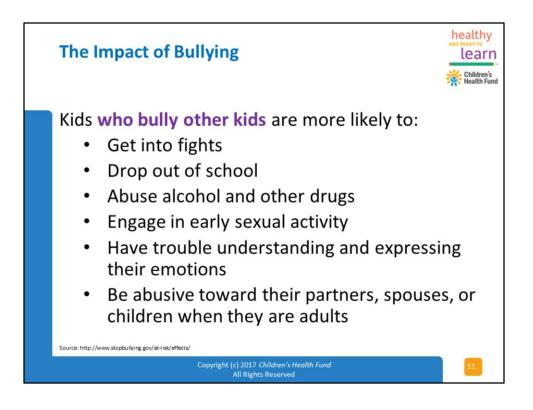


Facilitator Notes: Click for bullets. For the next four slides feel free to ask the audience if they have any more examples.

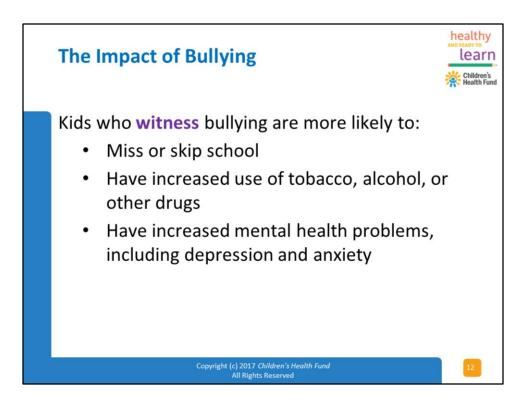
Image Source:

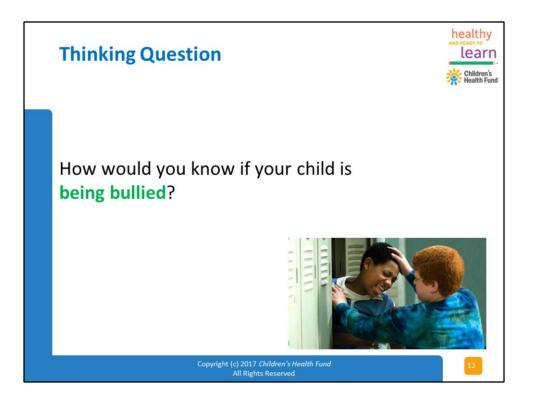
https://www.google.com/search?q=physical+bullying&espv=2&biw=875&bih=1066& source=lnms&tbm=isch&sa=X&ved=0CAYQ\_AUoAWoVChMIzdjS2tWLyQIVih0-Ch3g9A03#tbm=isch&q=social+bullying+clipart&imgrc=3bsV-GgcdWjUNM%3A





Facilitator Notes: "Another way to talk about kids who bully others kids is that they are expressing bullying behavior. Kids who express bullying behavior..." Click for bullets.

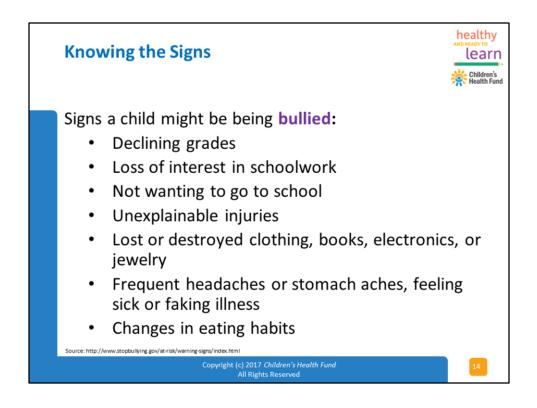




Facilitator Notes: Ask the audience this question. Then click for second questions. Allow participants 1 min to give answers to the question. Feel free to let the participants shout out their answers or if this is a quiet group call on 1-3 parents to share their ideas.

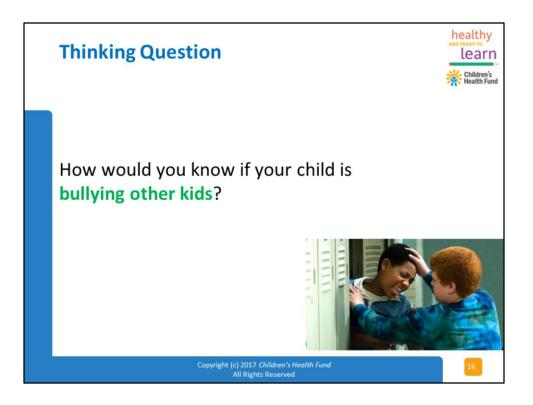
Image source:

https://www.google.com/search?q=kid+being+bullied+at+school&espv=2&biw=1021 &bih=1066&source=lnms&tbm=isch&sa=X&ved=0CAcQ\_AUoAmoVChMIrZeBsuKNyQ IVSDI-Ch0-WwI7#tbm=isch&q=kid+being+bullied&imgrc=z6Mxp9euML8YFM%3A





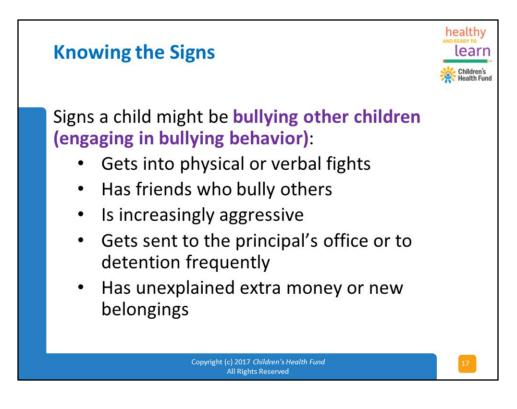
"Not all children who are affected by bullying ask for help."

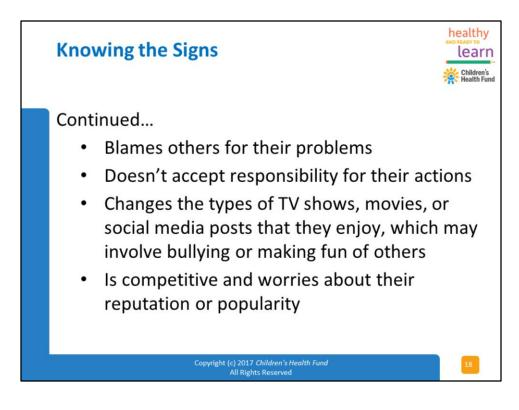



Facilitator Notes: Ask the audience this question. Then click for second questions. Allow participants 1 min to give answers to the question. Feel free to let the participants shout out their answers or if this is a quiet group call on 1-3 parents to share their ideas.

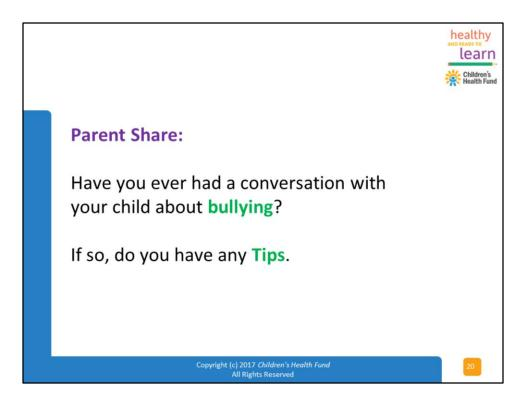
Image source:

https://www.google.com/search?q=kid+being+bullied+at+school&espv=2&biw=1021 &bih=1066&source=lnms&tbm=isch&sa=X&ved=0CAcQ\_AUoAmoVChMIrZeBsuKNyQ IVSDI-Ch0-WwI7#tbm=isch&q=kid+being+bullied&imgrc=z6Mxp9euML8YFM%3A

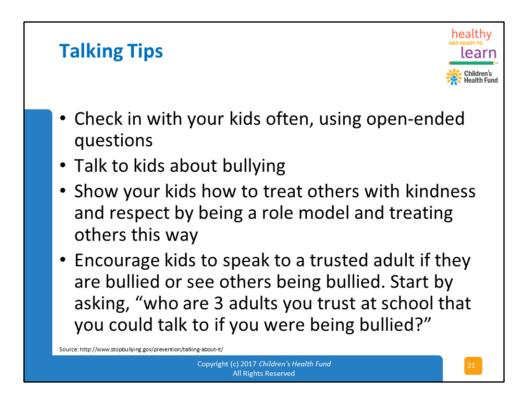




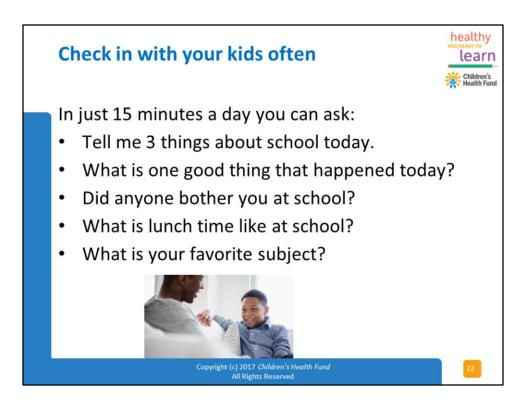




Facilitator Notes: Allow participants 3 mins to talk about this question with the person to the left or right of them.



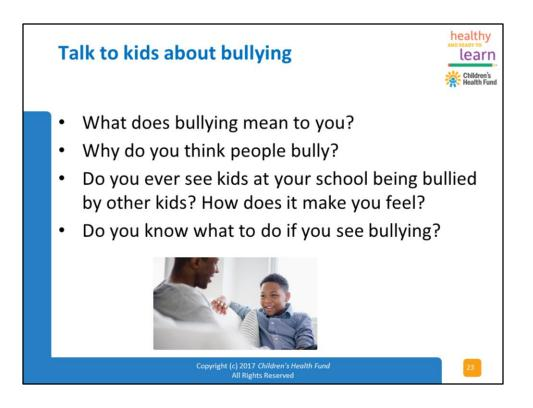
Facilitator Notes: Click for bullets. For the first two points mention that you have a handout that parents can take with them. These questions can help guide parents into keeping communication lines open between parent and their children.



Facilitator Notes: Refer to the handout. Pass out during the presentation or after

Image Source:

https://www.google.com/search?q=parent+talking+to+a+child&espv=2&biw=1280&b ih=923&source=lnms&tbm=isch&sa=X&ved=0ahUKEwjI-ZDE3dvJAhWC4D4KHdBaDK0Q\_AUIBigB#imgrc=-CTLtRfJc0FWGM%3A



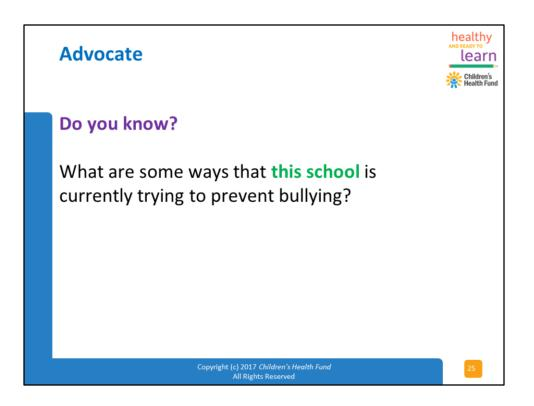
Facilitator Notes: Refer to the handout. Pass out during the presentation or after

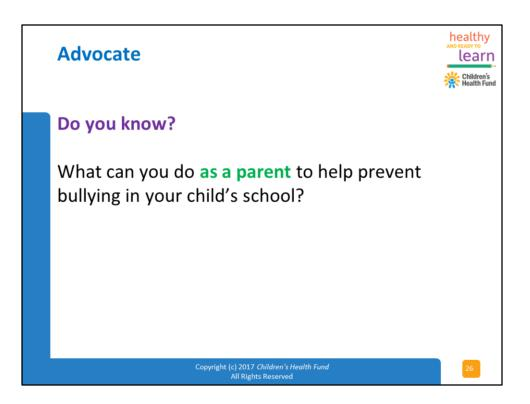
Image Source:

```
https://www.google.com/search?q=parent+talking+to+a+child&espv=2&biw=1280&b
ih=923&source=lnms&tbm=isch&sa=X&ved=0ahUKEwjI-
ZDE3dvJAhWC4D4KHdBaDK0Q_AUIBigB#imgrc=-CTLtRfJc0FWGM%3A
```



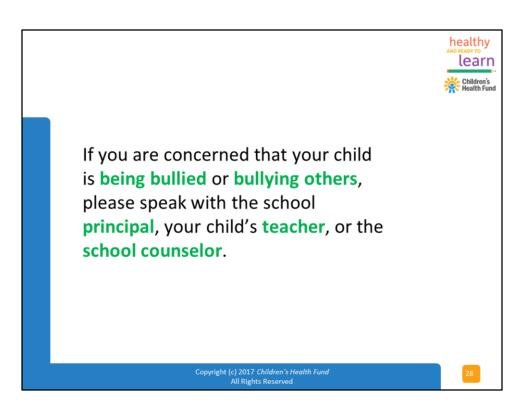
Bullying Scenarios: In this exercise parents will break out into groups. Try to make the groups even. The group will be given a bullying scenario. As half the parents to view the scenario has the parent of the child being bullied and the other half to view the scenario has the parent of the child who is engaging in the bullying behavior. Allow the parents time to talk about how they would talk to the child about the situation. Bring it back to a large group. Ask for one or two groups to share their perspectives. Discussion questions: How did you handle the situation from the perspective of the parent with a child being bullied? How did you handle the situation from the perspective of the perspective of the parent with the child doing the bullying?

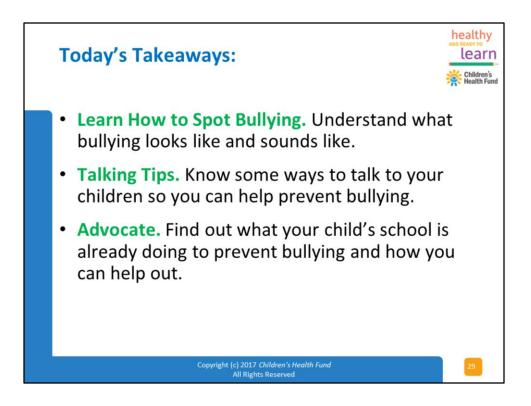







Facilitator Notes: If there is time you can click the link and show parents what the website looks like (if you have internet access).





Facilitator Notes: Summarize lesson's main points. Click for bullet points.



## Thank You !



If you would like to see other mental and behavioral health resources or find information on additional Health Barriers to Learning, please visit the Healthy and Ready to Learn Resource and Training Center at <u>www.hrl.nyc</u>

www.hrl.nyc

31

# WORKSHOP SURVEY



Thank you for taking part in our workshop! We would like your help in understanding how to improve the workshop, how much you learned, and if you think that you will apply what you learned in your work and life. Please take a few minutes to fill the following survey. Honest feedback is welcome!

- 1) What was the best part of the workshop?
- 2) What did you LIKE LEAST about the workshop?
- 3) How would you improve the workshop?

4) Please circle the number that best represents your knowledge and skills before and after this training:

#### How to spot bullying:

BEFOF	BEFORE THE WORKSHOP					AFTER THE WORKSHOP				
Very L	-ow	Low	Medium	High	Very high	Very Low	Low	Medium	High	Very high
1		2	3	4	5	1	2	3	4	5

#### Talking to your child about bullying:

BEFORE THE	EFORE THE WORKSHOP					AFTER THE WORKSHOP				
Very Low	Low	Medium	High	Very high	Very Low	Low	Medium	High	Very high	
1	2	3	4	5	1	2	3	4	5	

### Work with your school to prevent bullying:

BEFORE THE WORKSHOP					AFTER THE WORKSHOP					
Very Low	Low	Medium	High	Very high	Very Low	Low	Medium	High	Very high	
1	2	3	4	5	1	2	3	4	5	

5) How likely are you to use the knowledge and skills that you learned in the workshop? (Please circle)

Not likely at all	Not likely	Neutral	Likely	Very likely	
1	2	3	4	5	

6) What challenges do you think you will have in using what you learned?